

Disclaimer



Forward looking statements: This presentation may contain certain "forward-looking statements" with respect to ESB's financial condition, results of operations and business and certain of ESB's plans and objectives with respect to these items. By their very nature forward-looking statements are inherently unpredictable, speculative and involve risk and uncertainty because they relate to and depend upon future events and circumstances. There are a number of factors that could cause actual results and developments to differ materially from those expressed or implied by these forward-looking statements. All forward-looking statements in the presentation are expressly qualified in their entirety by such factors. ESB does not intend to update any forward-looking statements.

No warranty as to accuracy: Neither ESB nor any person acting on its behalf (i) makes any representation or warranty, express or implied, as to the accuracy or completeness of the information contained within this presentation or (ii) shall have any liability whatsoever for loss, howsoever arising, directly or indirectly, from use of the information contained within this presentation.

No invitation to engage in investment activity: This presentation is not an offer to sell, exchange or transfer any securities of ESB and is not soliciting an offer to purchase, exchange or transfer such securities in any jurisdiction. This presentation is not intended for distribution to, or use by any person or entity in, any jurisdiction or country where such distribution or use would be contrary to local law or regulation.

ESB Team





Paul Stapleton

CFO



Anne Marie Kean

GROUP TREASURER



Richelle Manning

MANAGER, INVESTOR RELATIONS & CREDIT RATING













2023 Highlights

	2023 €m	2022 €m	YOY Movement
EBITDA	1,976	1,675	+18%
Operating Profit	1,121	847	+33%
Capex	1,729	1,395	+24%
Net Debt	(6,447)	(6,786)	-5%
Gearing*	49%	58%	-9%
Liquidity	3,700	2,200	+68%
Dividend	220	327	-33%
Emissions – Carbon intensity from Generation	370gCO2/kwh	419gCO2/kwh	-12%





OUR PURPOSE IS TO CREATE A BRIGHTER FUTURE, FOR THE CUSTOMERS AND COMMUNITIES WE SERVE









WE'RE DRIVEN TO MAKE A DIFFERENCE: ACHIEVING NET ZERO BY 2040

DECARBONISED ELECTRICITY

RESILIENT INFRASTRUCTURE

EMPOWERED CUSTOMERS

EMPOWERED PEOPLE · DIGITAL & DATA DRIVEN · FINANCIALLY STRONG · SUSTAINABLE



OUR VALUES WE'RE COURAGEOUS WE'RE CARING WE'RE DRIVEN WE'RE TRUSTED

Decarbonised Electricity – 2023 Update



Develop and connect renewables to decarbonise the electricity system by 2040.



R



Connect renewable generation to our Distribution and Transmission networks

Grow our Renewable Generation portfolio



1.4 GW Renewables and Renewable Enabling Assets 20% share of ESB Generation output from zero Carbon Sources 12%
Reduction in carbon intensity of ESBs power generation fleet

Development
of a future
pipeline of
onshore wind
and solar
assets

Growth in ESB's footprint in offshore wind 8 GW renewables connected to the Network on island of Ireland









Resilient infrastructure – 2023 Update



Provide resilient infrastructure for a reliable, low carbon electricity system.





Provide safe, smart, reliable, and resilient electricity infrastructure





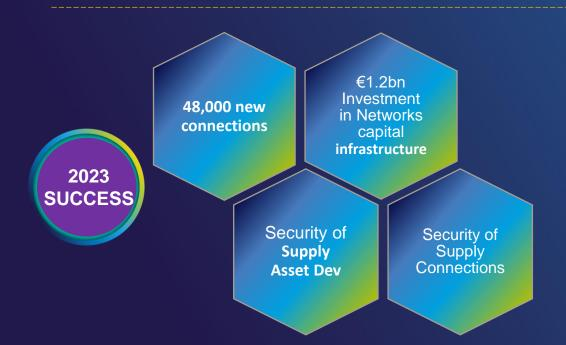
Transition to a zero carbon dispatchable generation portfolio while supporting the security of the system











Empowered customers – 2023 Update

Empower, enable and support customers and communities to achieve net zero.





Provide customers with the best value, sustainable energy in the market and be a trusted partner to guide and support customers on their journey to net zero.



Put in place solutions for our networks customers to enable the electrification of heat and transport on our networks















2 Million Retail Customer Accounts in Ireland & GB

867 ecar chargers

150 EV Busses delivered

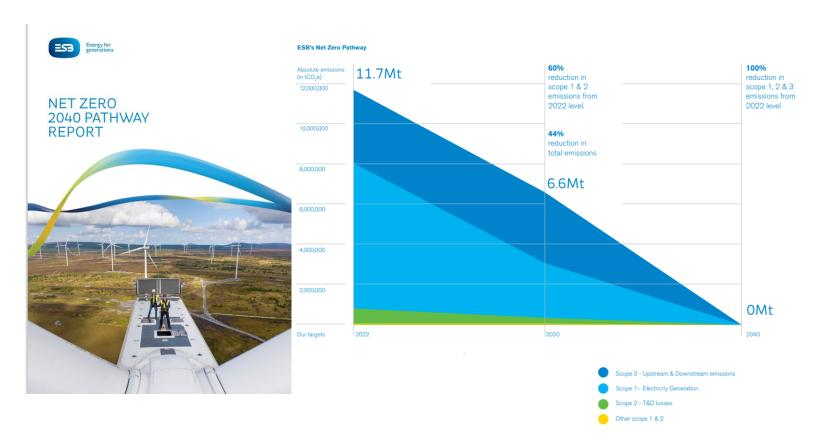
Doubling of Home retrofits by EI Superhomes

1.6m smart meters installed 20% of El customers on smart tariffs

Net Zero Pathway Report



- The report presents ESB's roadmap to reach net zero by 2040, along with intermediate reduction targets and Strategic Performance Initiatives to realise our goal.
- Our Pathway to Net Zero is integrated into our business plans, and we are working towards a 60% reduction in our core Scope 1 and Scope 2 emissions by 2028*/2030 (compared to 2022 levels) and a 44% total emissions reduction when taking Scope 3 emissions into account.



www.esb.ie/sustainability/net-zero-hub

*The ESB Board have committed to a further increased ambition target to achieve a 44% reduction in total emission by 2028, two years earlier than outlined in this report. This increased ambition is currently being assessed and will result the in updating of business plans over the next five years.

Net Zero Pathway

- 1 5,000 MW of renewable generation by 2030
 - Thermal Fleet will burn less fossil fuels, and will transition to green hydrogen to provide a backup to renewables. Supported by System Services and Battery Storage
 - 1 Cease coal generation at Moneypoint in 2025
- Scope 1 Electrification of our internal vehicle fleet & retrofitting of all our buildings
 - 2 Reduction of Emissions from Transmission and Distribution Losses as well as SF6 emissions
 - 3 Engage with suppliers through the CDP Supply Chain initiatives to reduce supply chain emissions
 - Work with Customers to decarbonise their energy requirements through a number of initiatives

Our Sustainability Journey



ESB Sustainability

Leadership Statement

Driven to make a difference through electricity as an enabler for regeneration

ESB's purpose is founded in the consistent belief in electricity as an enabler of social regeneration.

We commit to:

- Playing a full role in building a resilient electricity system of the future, where carbon-free energy will displace carbon emissions in how we power our buildings and transport.
- Enhancing nature where we operate, and supporting our host communities to develop and grow stronger.
- Empowering our people in a healthy workplace to act sustainably, supporting our customers to reach net zero and working to protect the rights of all people in our value chain.

By listening, learning and collaborating, we will create a brighter future where everyone can thrive.

ESB Sustainability

Leadership Plan

Biodiversity & Ecosystems

Resource use & Circular Economy

Pollution

Water

Communities

Customers

Climate change

Employees

Supply Chain

Sustainability Governance



STEP Sustainability Transformation Enablement Programme

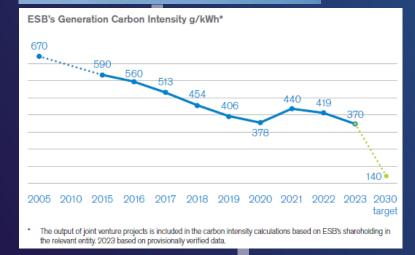
Aiming for Leading Sustainability Performance

Generation Carbon intensity of 370g CO₂/kWh - a reduction of 45% (on baseline year 2005)

PROUDLY SUPPORTED BY

ENERGY FOR

ES3



Thousands of Projects Millions of Lives

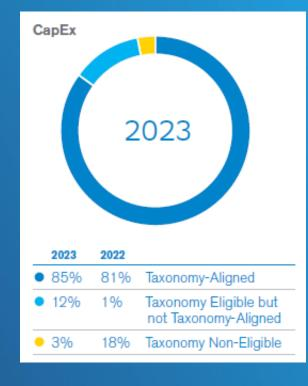
CO₂ output from Generation and Trading's generation plants in 2023 at c.5.1Mt CO₂e was lower than 2005 (reference year) by approximately 65%.













Nature+Energy



Operating Environment



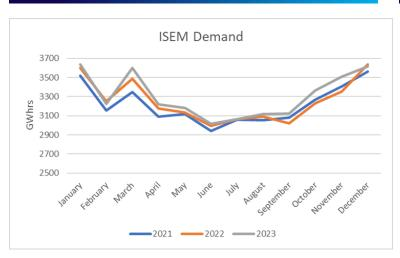
Ireland

- Irish GDP -3.2% 2023, +2.8% 2024F*
- Strong Irish sovereign rating: AA- (S&P) and A1 (Moody's)
- 2% electricity demand increase year on year
- Moderation of commodity price volatility
- Market Interventions

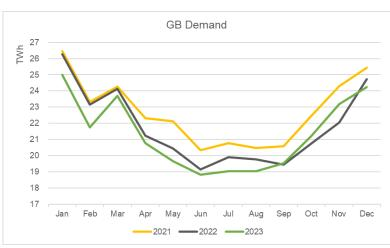
Great Britain

- UK GDP +0.3% 2023, 0.3% 2024F**
- Commodity price volatility and price cap
- Contraction in retail supply companies

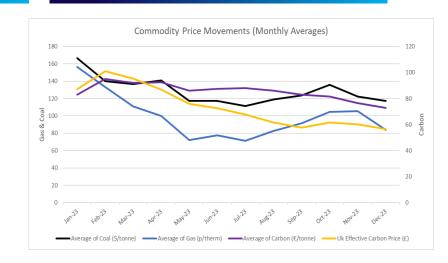
SEM Demand Growth



GB Electricity Demand



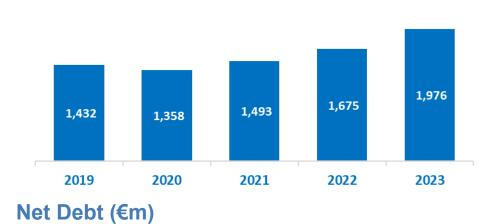
Commodity Price Movements (monthly averages) Jan – Dec 2023

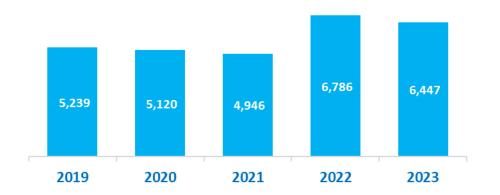


Consistent Financial Performance

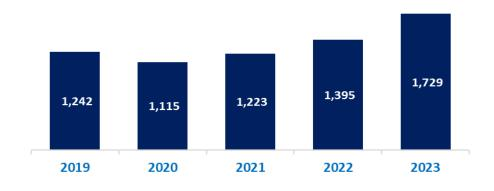


EBITDA (before exceptional items) (€m)

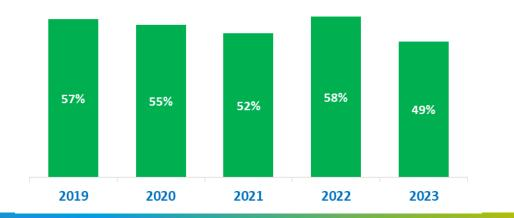




Capital Expenditure (€m)*



Gearing** (%)



- *2019 2023 capex is gross of capital contributions
- ** Net Debt/(Net Assets + Gross Debt)


ESB Networks



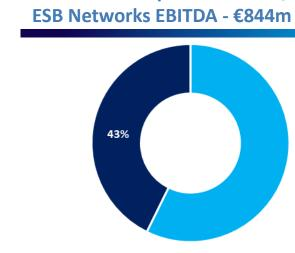
Business Strategy - Provide resilient infrastructure for a reliable low carbon electricity system.

Business Highlights

- Launch of Networks for Net Zero Strategy
- 43% of Group EBITDA and 49% of Group Assets
- Operating profit has increased since 2022 due primarily to an increase in revenue from regulated tariffs. Regulated Asset Base (RAB) - €10.6bn (2022: €9.7bn)
- PR5 Revenue Determination (2021-2025)
 - €4.4 billion capex programme
 - WACC 3.8% pre-tax real¹
- Focus:
 - PR5 delivery

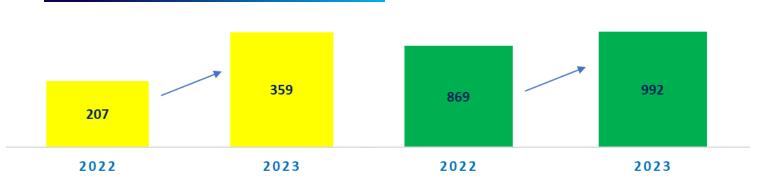


Operating Profit (€m)



2023 ESB Group EBITDA* - €1,976m /

Capital Expenditure (€m)



¹ WACC pre-tax real calculated real pre-tax cost of debt and real pre-tax cost of equity

Northern Ireland Electricity (NIE) Networks

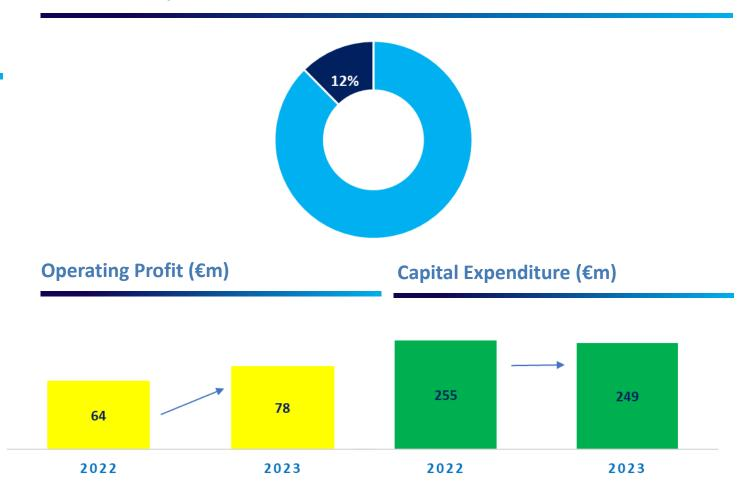


Business Strategy - Provide resilient infrastructure for a reliable low carbon electricity system.

Business Highlights

- 12% of Group EBITDA and 16% of Group Assets
- Operating profit for 2023 at €78 million is up €14 million on 2022, primarily as a result of higher Use of System revenues,
- Underlying Capex is up 15% on 2022
- Regulated Asset Base £2.2bn
- RP6 revenue determination (Oct '17 Mar '24)
 - RP6 WACC 3.14% vanilla real¹ (3.8% pre-tax real)
- Focus:
 - RP6 Implementation

2023 ESB Group* EBITDA - €1,976m / NIE Networks EBITDA - €245m



Generation & Trading

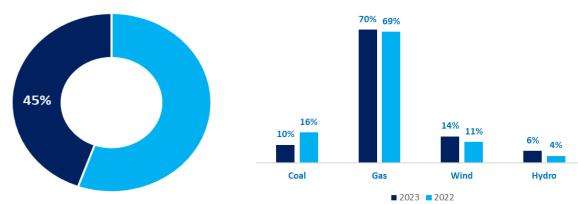


Business Strategy - Develop and connect renewables to decarbonise the electricity system by 2040

Business Highlights

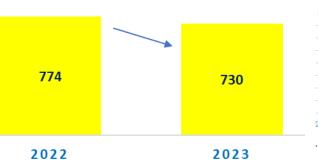
- 45% of Group EBITDA and 26% of Group Assets
- Operating profit is down slightly on 2022 mainly due to the Irish Government's scheme to cap market revenues
- Capex continues to be invested in energy infrastructure for low carbon system
- All-Island SEM market share 27% by volume
- Carbon intensity 370 g/kWh in 2023 decreased from 419 g/kWh in 2022 (45% improvement since 2005) and targeted to reach 140 g/kWh by 2030
- Impairment of €15m relating to NNG offshore windfarm
- Focus:
 - Build pipeline of renewable projects
 - Continue to prepare for future RESS auctions

2023 ESB EBITDA* - €1,976m / GT EBITDA - €880m



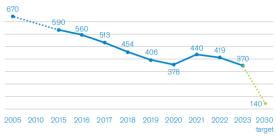
Fuel Mix:

Operating Profit (€m)*



Carbon Intensity of ESB Generation g/wWh

SEM & GB MSQ Generation



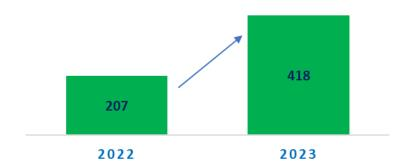
The output of joint venture projects is included in the carbon intensity calculations based on ESB's shareholding in the relevant entity, 2023 based on provisionally verified data.

^{*} excluding exceptional items

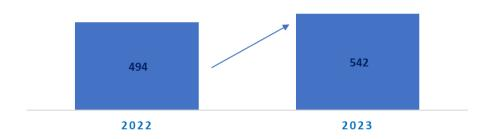
Generation & Trading (GT)



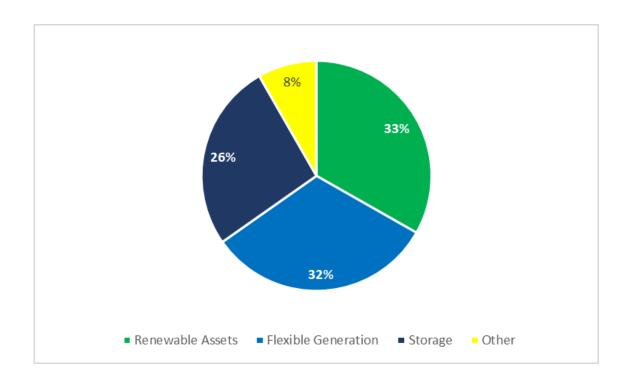
Generation Capex



Generation Total Investment (incl shareholder loans to JVs)



Generation Total Investment (incl shareholder loans to JV projects)



Customer Solutions (including Electric Ireland)



Business Strategy – Empower, enable and support customers and communities to achieve net zero

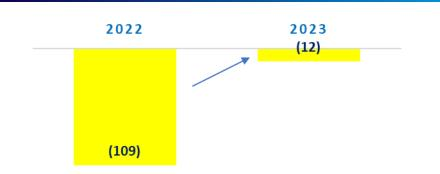
Business Highlights

- Customer-facing businesses supply of electricity, gas, energy services, e-transport and wholesale telecoms
- 2023 saw an improvement in operating performance of the Customer Solutions Business mainly driven by improved performance in So Energy (GB). Electric Ireland profitability was lower than 2022 following price reductions during the year where margins tightened to the benefit of end customers
- Irish market share 40% with over 1.5m customer accounts

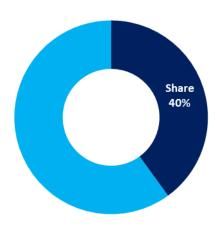
Focus:

 Meet customer energy needs through value driven solutions at appropriate margins

Operating Profit/(Loss) (€m)



SEM Market Share

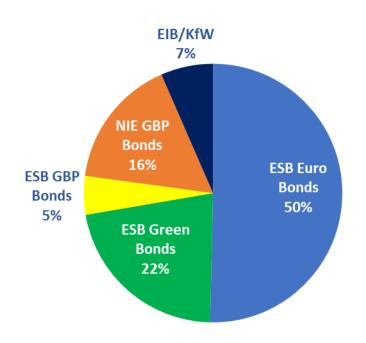




ESB Group Debt and Liquidity

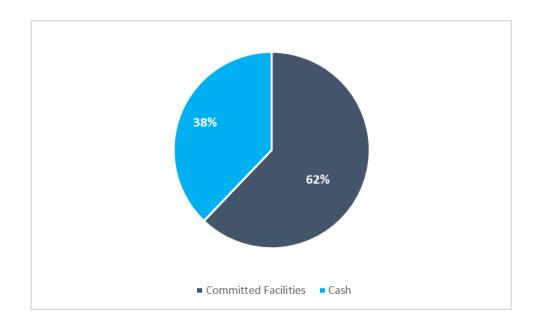


Group Debt 31 December 2023 - €7.7 billion



 During 2023 ESB raised three separate bonds amounting to over €1.3bn including a €500m Green Bond

Available Liquidity 31 December 2023 - €3.7 billion

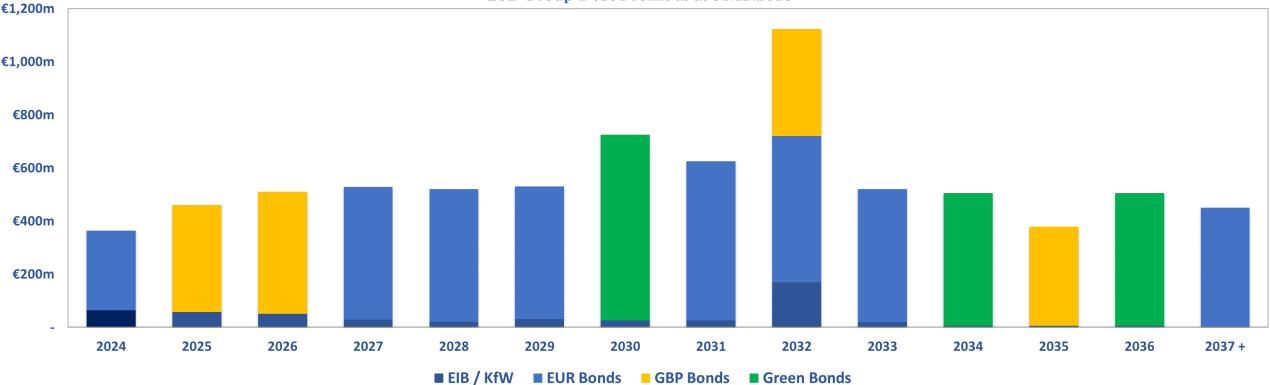


- €1.4 billion SSL RCF with 13 banks (Feb 2027)
- €0.9 billion RCF with 6 banks (Jun 2024)
- €1.4 billion cash

Debt Repayment Profile as at 31 December 2023







Note: Excludes Joint Venture Debt

ESB Credit Ratings



S&P Global

Ratings



(Stable Outlook)

MOODY'S INVESTORS SERVICE

A3

(Stable Outlook)

Credit Strengths

- " Consistently strong financial metrics underpinned by prudent financial policy " *
- " Stable and predictable regulated networks projected to generate around two-thirds of EBITDA " **
- " Capacity revenues and renewable support mechanisms that give good visibility on a significant portion of the group's generation earnings " *
- "Generation and trading carbon intensity targeted to reach 140 grams per kilowatt-hour (g/kWh) by 2030 " **

It is our intention to maintain a credit rating of BBB+/Baa1 on a stand-alone basis out to 2040



5 Year Plan



Interest Rates



Supply Chain & Consent





Northern Ireland Climate Policy Geopolitics & Security of Supply







Offshore Auctions & Policy

OPPORTUNITIES &

CHALLENGES



Climate Change



OBJECTIVES AND KEY RESULTS

LOCAL / TEAM PLANS

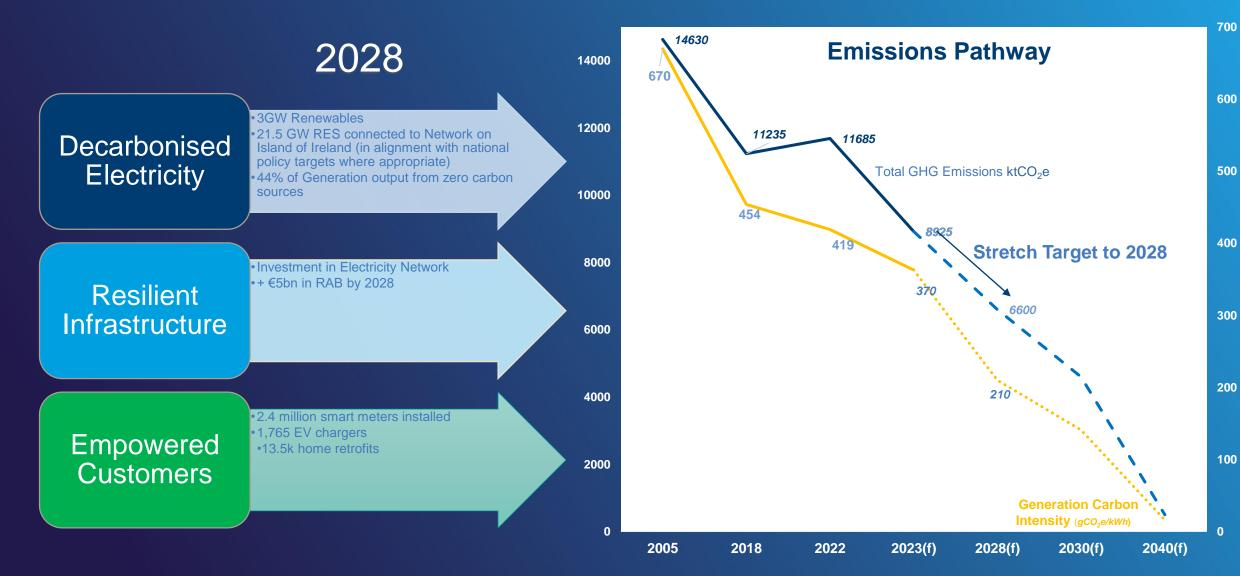
INTEGRATED BUSINESS PLANS

STRATEGY AND SIS

PURPOSE

PERFORMAN

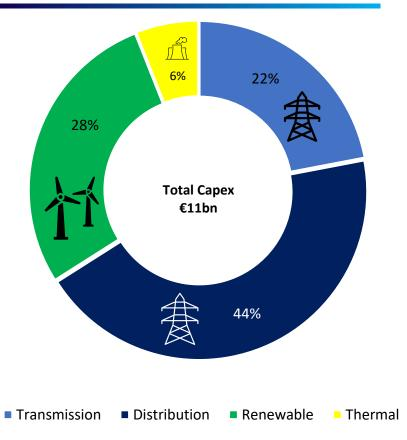
IBP 2024-2028



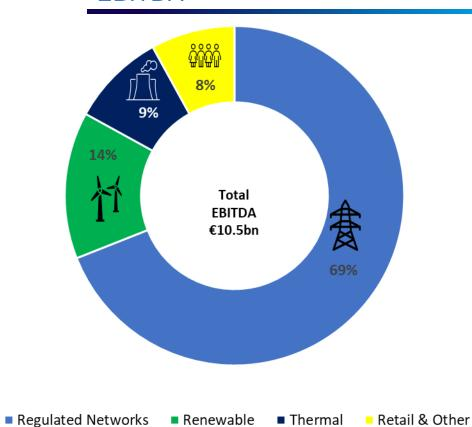
Financial Metrics 2024-2028



Capex



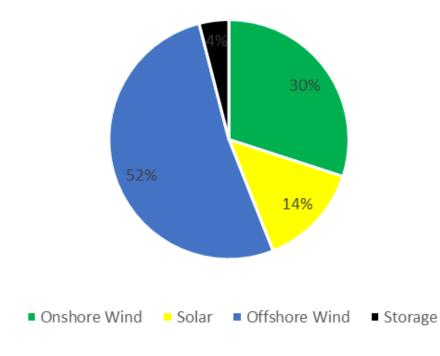
EBITDA



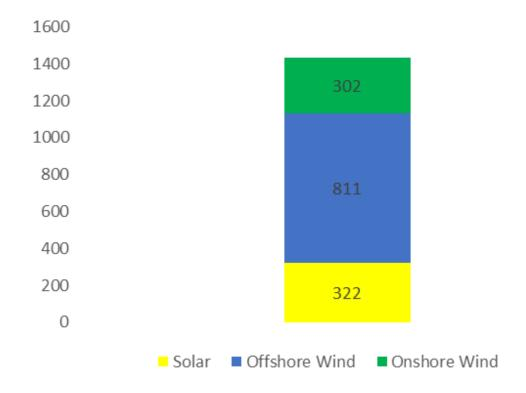
Renewables Pipeline







CFD Awarded/ Under Construction (MW)



Moneypoint – The Future: Green Atlantic



1. Offshore Wind **Construction Hub**



Facility for the deployment of fixed and floating foundation offshore wind projects



3. Strategic Land **Acquisition**

Acquire additional land adjacent to site to meet future development needs



5. Zero Carbon Fuels **Dispatchable Generation**



Dispatchable generation utilising imported zero carbon fuels (pre-floating wind)



7. Zero Carbon Fuels Production



Dispatchable generation utilising domestically produced zero carbon fuels from floating wind. Fuel export potential.





2. Ash Sale & Landfill Reclamation



Sustainable use of existing resources Maximise development potential at site



4. Lower carbon Dispatchable Generation



Transitional lower carbon generation solutions to support capacity market



6. Floating Offshore Wind

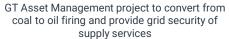


Commercial scale floating offshore wind under Future Framework auctions to meet 2040 & 2050 Climate Action Plan targets





Moneypoint Security of Supply







Key Credit Strengths

Leading Irish Energy Utility

- 97% Irish Government owned
- Owns all networks in ROI and NI
- Irish electricity
 market: 27% share
 of generation and 40%
 share of supply at end
 2023
- Significant Progress made on Net Zero Strategy to date

Stable Business Profile

- Regulated electricity networks businesses in Ireland accounted for 65% of Group Assets and c. 55% of Group EBITDA at end 2023
- Supported by established and transparent regulatory frameworks regarded as robust by credit rating agencies

Consistent Financial Performance

- Average EBITDA
 €1.6bn & Gearing
 54% (2019–2023)
- Diversified funding and strong liquidity position
- Credit ratings of A- and A3 from S&P Global Ratings and Moody's respectively

Contacts





Richelle Manning

MANAGER, INVESTOR RELATIONS & CREDIT RATING

Richelle.manning2@esb.ie www.esb.ie/investors